



French & English Sound Book USER GUIDE

www.zeenkind.com | support@zeenkind.com


BUTTONS



Activate the Page



Play Music Tracks



Auto-Reads all Words on the Page



Question & Answer Mode



Adjust Volume +/-





Switch
Language to
French/ English



HOW TO START

1. Switch the button to turn on/ off.






2. Tap 'GO' on each page to start.
Otherwise the last sound will just repeat.

(!) IMPORTANT

2. Firmly press the graphics on the box to hear the audio.





3. Press the language button to switch between French and English.

BATTERY



Requires 3 AAA batteries (not included).





Replace the batteries if you hear any sound defects. Fresh batteries ensure the best performance.

